Feb. 24, 2018

By: Major BS Walker

## "Raining"

About 60 miles north east of Virginia City, lie's the sleepy little town of West Paint. In reality it's not a sleepy little town at all but is the staging point for the notorious Slumdowner gang. All of the gangs wives and girlfriends live there so it's the gangs one stop shop. With the men being gone most of the time the women are just bored senseless. One day out of this boredom, Rotten Connie, Ms. Pain, Buckshot Candy, leata, Whisky Made, Cassie Inew and Sausey decide to form their own gang. Won't the men be surprised when they get back and find we collected more money than they did Buckshot boasts. For their first job they go to a railroad bridge and place a large stack of dynamite. They figure when the last train car carrying the safe passes over, Boom, it will be raining money. What they didn't know was at the last minute the railroad had attached an extra car to the back full of new recruits for Fort What Tha. When the ladies set off the charge under the last car to their amazement all they see are bodies flying everywhere not money. As they all quickly start running to their horses Ms. Pain turns to Rotten Connie and says it's not raining money, it's raining men. Whisky Made replies as she grabs her horses reins, maybe one day someone will write a song about that. It's Raining Men.

(Note: Names and locations in this story are fictional and not meant to portray any real place or persons)

STAGE: 1

Round Count/Shooting Order: Rifle-10, Pistols-5 each, Shotgun-4+

Staging: Pistols holstered, Rifle and Shotgun staged at position 1 or 3

**Procedure:** Shooter starts at position 1 or 3 with both hands holding umbrella and when ready says "it's raining lead". At the beep with rifle shoot at R1 thru R4 with two sweeps both from the same direction then shoot at the two inside targets in any order (one ex. R1,2,3,4,1,2,3,4,3,2). Next, move to position 2 and with pistols shoot at P1 thru P4 with the same instructions as the rifle. Last, move to Position 1 or 3 and with shotgun shoot at the four S or K KD's in any order.

STAGE: 2

**Round Count/Shooting Order:** Shotgun- choice, Pistols-5 each, Rifle-10, Shotgun- choice 6+ total

Staging: Pistols holstered, Rifle staged at position 2, Shotgun staged at position 1 or 3

**Procedure:** Start at position 1 or 3 holding umbrella with both hands and when ready say "it's raining lead". At the beep with shotgun shoot at the S or K KD's of choice (Note: KD's will total 6 by end of stage). Next, move to position 2 and with pistols shoot at P1 thru P4 in this order (P1,4,3,2,1-4,1,2,3,4). Then, with rifle shoot at R1 thru R4 with the same instructions as the pistols. Last, move to position 1 or 3 and with shotgun shoot at the S or K KD's of choice to total 6.

STAGE: 3

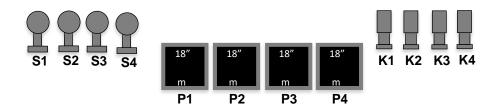
Round Count/Shooting Order: Rifle-10, Shotgun-4+, Pistols-5 each

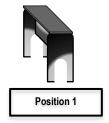
Staging: Pistols holstered, Rifle and Shotgun staged at position 2

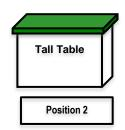
**Procedure:** Shooter starts at position 2 holding umbrella with both hands and when ready says "it's raining lead". At the beep with rifle shoot at R1 thru R4 by placing one round on R1 and R4 and double tapping R2 and R3 twice each, in any order (one ex. R1,2,2,3,3,4,3,3,2,2). Next, with shotgun shoot at the two inside KD's on both sides S3, S4, K1 and K2 in any order. Last, with pistols shoot at P1 thru P4 with the same instructions as the rifle.

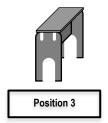
Stages: 1, 2, 3











STAGE: 4

Round Count/Shooting Order: Rifle-10, Shotgun-4+, Pistols-5 each

Staging: Pistols holstered, Rifle and Shotgun staged at position 1 or 3

**Procedure:** Shooter starts at position 3 with both hands chest high with palms up and when ready says "it's raining lead". At the beep with rifle shoot at R1 thru R5 by single tapping the four outside targets in any order then single tap the middle. Repeat instructions (one ex. R1,2,4,5,3 - 1,2,4,5,3). Next, with shotgun shoot at the four S-KD's in any order. Last, move to position 1 and with pistols shoot at P1 thru P5 with the same instructions as the rifle.

STAGE: 5

Round Count/Shooting Order: Rifle-9, Shotgun-2+, Pistols-5 each, Shotgun-2+

Staging: Pistols holstered, Rifle and Shotgun staged at position 2

**Procedure:** Start at position 2 with both hands chest high with palms up and when ready say "it's raining lead". At the beep with rifle loaded with **9** rounds shoot at R1 thru R5 in this order (R1,2,3 – 5,4,3 – 2,3,4). Next, with shotgun shoot at the two K- KD's in any order. Then, move to position 1 and with pistols shoot at P1 thru P5 by forming an X with two five shot Nevada sweeps. Last move back to position 2 and with Shotgun shoot at the F popper then the clay for a five second bonus. Miss on clay is not a miss but you must fire a round.

STAGE: 6

Round Count/Shooting Order: Pistols-5 each, Rifle-10, Shotgun-4+

Staging: Pistols holstered, Rifle staged at position 2, Shotgun staged at position 2 or 3

**Procedure:** Shooter starts at position 1 with both hands chest high with palms up and when ready says "it's raining lead". At the beep with pistols shoot at P1 thru P5 by placing two round on each targets. Next, move to position 2 and with rifle shoot at R1 thru R5 with the same

instructions as the pistols. Last, move to position 3 and with shotgun shoot at the four S -KD's in any order.

## Mattaponi Sundowners Match

Stages: 1, 2, 3

